

High School 101

Agenda

- 1. Graduation Requirements
 - Diploma
 - Certificate of Achievement
- 2. Course Pathways
 - English Language Arts
 - French Language Arts
 - Social Studies
 - Math
 - Sciences
 - CTS (i.e. "Options" courses)
- 3. Tips for Student Success

Graduation Requirements - Diploma

To earn an Alberta High School Diploma:

- 100 credits or more, including
- 30-level English (30-1 or 30-2)
- 30-level Social Studies (30-1 or 30-2)
- 20-level Math (20-1, 20-2, or 20-3)
- 20-level Science (Sci 20, Bio 20, Chem 20, Physics 20, or Sci 24)
 - o Little known fact: Science 10 and Science 14 will also meet the Science requirement
- CALM
- PE 10 (3-credit)
- 10 CTS/Fine Arts/Second Language/PE 20-30/RAP credits
- 10 credits of 30-level courses that are not English or Social (Math, Science, Options all count)

Graduation Requirements - Certificate of Achievement

To earn an Alberta Certificate of High School Achievement:

80 credits or more, including:

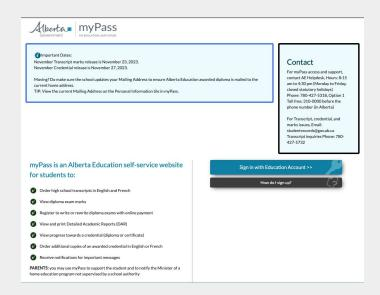
- English 20-2 or 30-4
- Social Studies 10-2 or 20-4
- Math 10-3 or 20-4
- Science 14 *or* 20-4
- CALM
- PE 10 (3-credit)

5x		5x 30-level CTS or
30-level RAP	OR	K&E Occupational Course
		AND
credits		5x 30-level
		Work Experience,
		K&E Workplace
		Practicum, or
		Green Certificate credits

How do you check progress? MyPass (mypass.alberta.ca)

MyPass is the official Alberta Education student self-service website for:

- requesting official high school transcripts
- viewing diploma exam marks
- registering to rewrite diploma exams (*requires online payment*)
- viewing and printing Detailed Academic Reports (DAR)
 - current credit count
 - finalized grades for past courses
- viewing current progress towards high school completion (certificate or diploma)



STUDENTS should create their own MyPass account

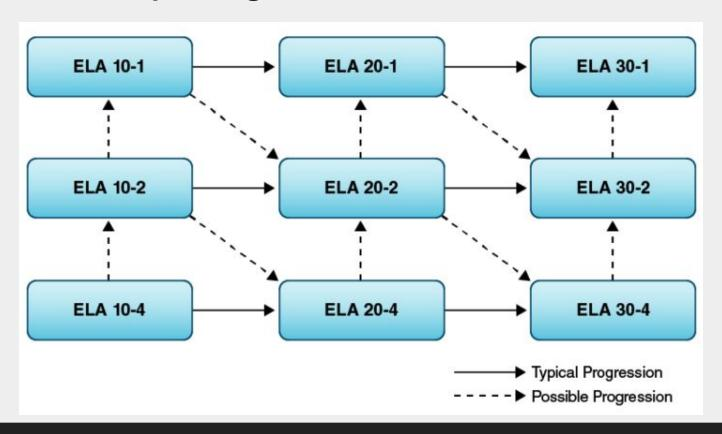
If you can't login or have not yet created an account, please fill out the following Google Form (can scan the QR code here or outside our office, or check on the 'Class of 202X' Classroom):

https://forms.gle/HLpdMygQPy9MgopG6

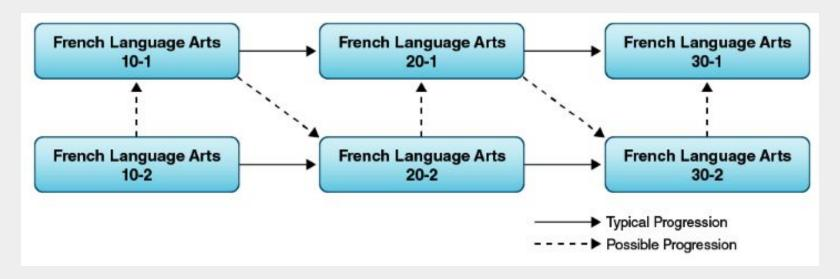
MAKE SURE YOUR MYPASS ACCOUNT USES A PERSONAL (NON-RVSCHOOLS) EMAIL ADDRESS



Course Pathways - English

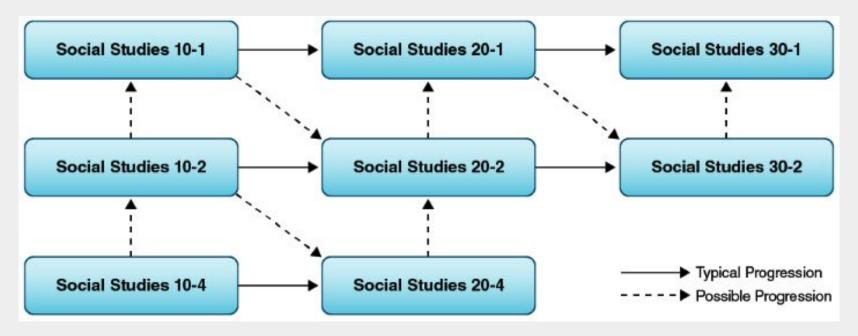


Course Pathways - French Language Arts

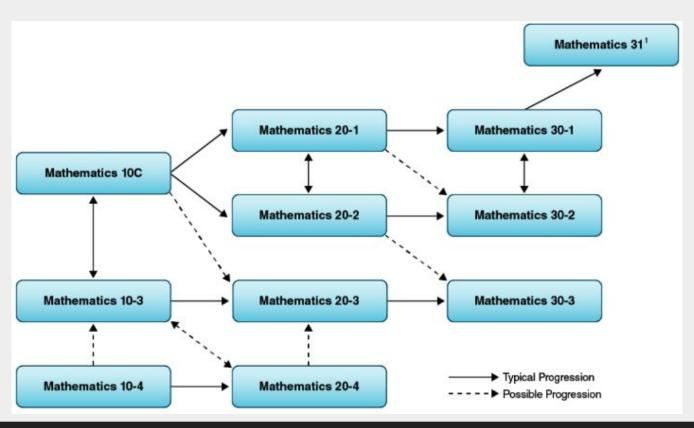


We do **not offer any -2 FLA at GMHS.

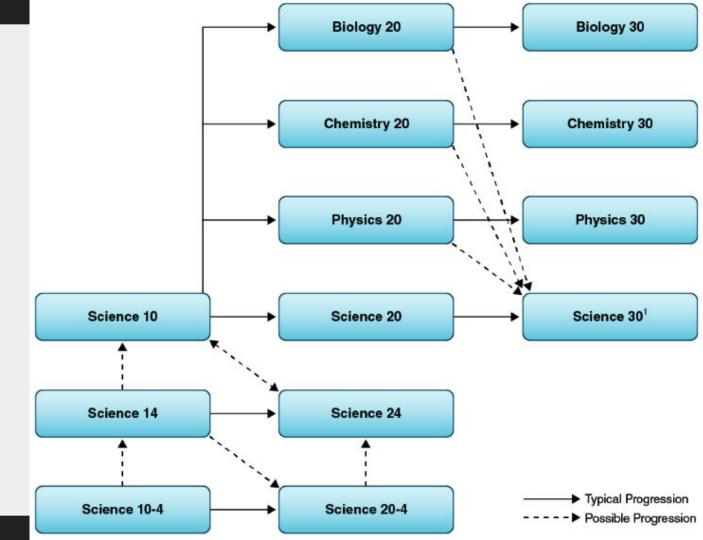
Course Pathways - Social Studies



Course Pathways - Math



Course Pathways -Sciences



Course Pathways - CTS ("Options" or "Electives")



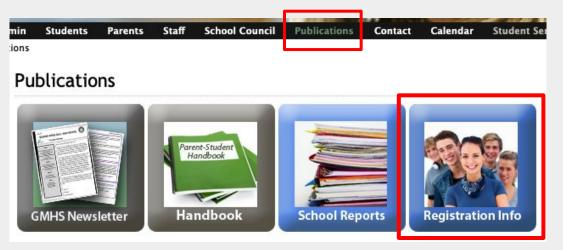
For the most part, in CTS courses students must take the 10-level (introductory) before the 20-level (intermediate) before the 30-level (advanced).

There are a few exceptions to this that can be discussed with CTS teachers or your student's counsellor.

Some options/electives are **not** CTS courses (e.g. Psychology, Sociology, etc).

Course Pathways - CTS ("Options" or "Electives")

CTS courses offered at George McDougall High can be found on our website under 'Publications' and the 'Registration Info' button:



Then click on the file 'Complimentary Courses' for full descriptions and offerings.

File

Off-Campus Opportunities

There are some options for off-campus learning which add credits to your high school count as well as valuable experience.

You can contact Ms. Liz Schweizer (our off-campus coordinator) or your counsellor to learn more about:

- RAP (Registered Apprenticeship Program)
- Work Experience
- Green Certificate

Grade 9 to Grade 10 Transition

Grade 9 marks are important for grade 10!

Although your student is now "in high school" they **are** <u>not</u> **yet** taking high school classes. Good habits in grade 9 will set the stage for success throughout their high school career.

If they **fail** their grade 9 core courses, it will affect their streaming at the high school level and potentially their post-secondary options further down the road.

Upgrading is always available, so don't worry! But it means sacrifice on your and your student's part (e.g. summer school or potentially not getting an option class).

Tips for Student Success!

- Know what is going on at George McDougall
 - Read the weekly and monthly email newsletters
 - Check the Calendar on the website
- Close the communication loop
 - Regular check-ins or conversations with classroom teachers
 - Try to participate in Parent-Teacher Interviews if you can't make it, connect with the teacher another time

Tips for Student Success!

- Check PowerSchool often
 - Look for missing/late assignments
 - Check attendance are they chronically late for a class they are struggling in?
 - Support your student in developing homework and study habits
- Help your student develop self-advocacy skills coach them in how to talk to their teachers